Theme 2 Jobs, Skills & Prosperity

MSG Programme Period 3 (Apr-Jun 2016) Performance Report

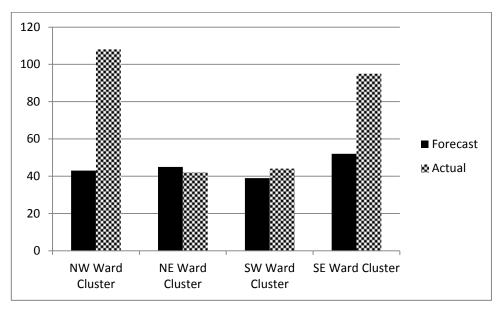
Theme 2 – Jobs, Skills & Prosperity: This theme focuses on seeking key outcomes including:

- Measurable increase in the numbers of people moved closer to the labour market and prepared for sustained employment.
- Reduce the numbers of residents in the borough with no qualifications or training
- Improved integration of pathway to work employment support services
- Reduction in numbers of residents negatively impacted by welfare reforms
- Minimisation of the number of residents facing housing repossessions
- Increase in the numbers of residents supported with addressing problem debts
- Increases in number of residents on low incomes receiving their correct benefit /tax credit entitlement
- Empowering residents and building resilience

Routeways to Employment

Geographical Breakdown

The table below shows the number of beneficiaries supported during the period April to June 2016 by Ward Cluster:



NW Ward Cluster	NE Ward Cluster	SW Ward Cluster	SE Ward Cluster
 Bethnal Green Spitalfields & Banglatown St Peter's Weavers 	Bow EastBow WestBromley NorthBromley SouthMile End	 Shadwell St Dunstans St Katherine's & Wapping Stepney Green Whitechapel 	 Blackwall & Cubitt Town Canary Wharf Island Gardens Lansbury Limehouse Poplar

Routeways to Employment Project Portfolio – Development & Renewal

No. of live projects – Apr-	No. of projects classed as	No. of projects classed as	No. of projects classed as
Jun 16	GREEN	AMBER	RED
9	9	0	0

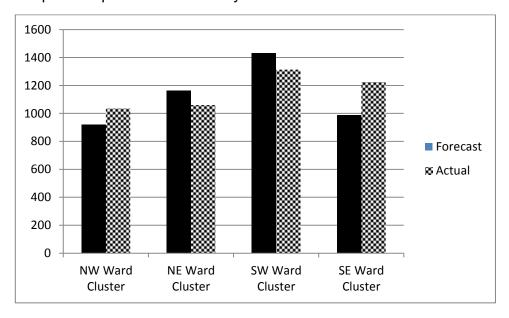
There 9 active projects in this category; all of which are classed as 'Green' and are on course to meet the agreed expenditure targets, service outputs and outcomes as indicated in monitoring reports received.

An additional project Bowhaven – Equip Initiative withdrew from the programme. Due to staff changes at the organisation and clients coming through the project that are further away from the labour market than was initially anticipated the organisation has determined that they and their partner no longer have the resource capabilities to deliver the project.

Social Welfare Advice Services

Geographical Breakdown

The table below shows the number of beneficiaries supported during the period April to June 2016 by Ward Cluster:



NW Ward Cluster	NE Ward Cluster	SW Ward Cluster	SE Ward Cluster
Bethnal Green Spitalfields & Banglatown St Peter's Weavers	Bow EastBow WestBromley NorthBromley SouthMile End	 Shadwell St Dunstans St Katherine's & Wapping Stepney Green Whitechapel 	Blackwall & Cubitt Town Canary Wharf Island Gardens Lansbury Limehouse Poplar

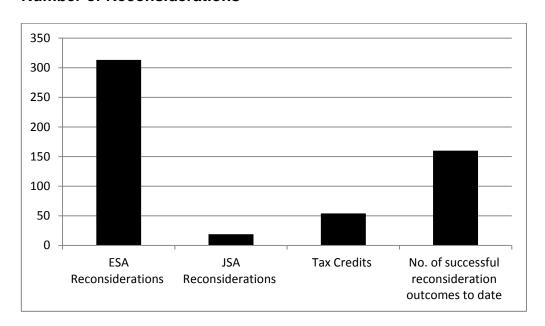
Social Welfare Advice Services Project Portfolio – Development & Renewal

No. of live	No. of projects	No. of projects	No. of projects
projects – Apr-	classed as	classed as	classed as
Jun 16	GREEN	AMBER	RED
11	11	0	0

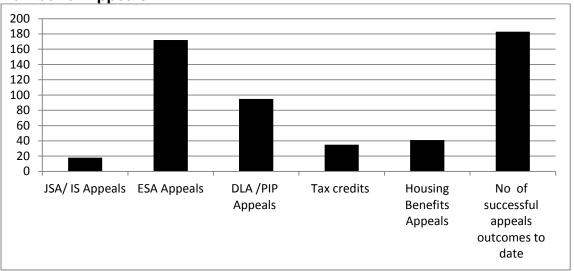
There 11 active projects in this category; all of which are classed as 'Green' and are on course to meet the agreed expenditure targets, service outputs and outcomes as indicated in monitoring reports received.

Key Social Welfare Advice outcomes achieved in the quarter include:

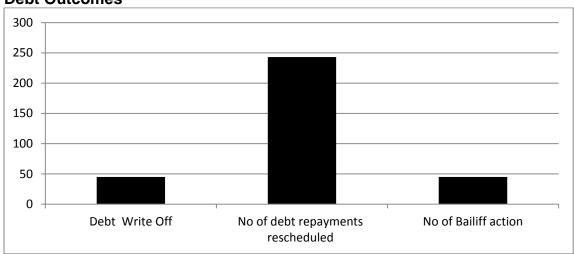
Number of Reconsiderations



Number of Appeals



Debt Outcomes



Housing Outcomes

